

Ontario FALL 2017

Creating healthier food environments in Canada: Current policies and priority actions





Report Authors

Lana Vanderlee, PhD Sahar Goorang, MSc Kimiya Karbasy, BSc Alyssa Schermel, MSc Mary L'Abbé, PhD

Graphic Design

Luke Pauw

Acknowledgements

The Food-EPI Canada study is led by Dr. Lana Vanderlee and Dr. Mary L'Abbé at the WHO Collaborating Centre for Nutrition Policy for Chronic Disease Prevention in the Department of Nutritional Sciences, University of Toronto, with research support from Sahar Goorang, Kimiya Karbasy, and Alyssa Schermel. This research was funded by a grant from the Canadian Institutes of Health Research (CIHR) (#343709) and a CIHR Banting Postdoctoral Fellowship to Dr. Vanderlee. We would like to gratefully acknowledge the support of the international INFORMAS research group, including Dr. Stefanie Vandevijvere, Prof. Boyd Swinburn and Dr. Gary Sacks.

We would like to extend our sincerest gratitude to all of the provincial, territorial and federal government stakeholders who helped to review the policy evidence collated for this work, with particular thanks to Health Canada for their support and for attending these ratings workshops as observers.

Recommended citation:

Vanderlee L, Goorang S, Karbasy K, Schermel A, L'Abbe M. Creating healthier food environments in Canada: Current policies and priority actions – Ontario report. Toronto; University of Toronto, 2017. Available at: www.labbelab.utoronto.ca/Food-EPI-Canada-2017

Print: 978-0-7727-9308-9 Electronic: 978-0-7727-9309-6

© University of Toronto



Contents

2 BACKGROUND

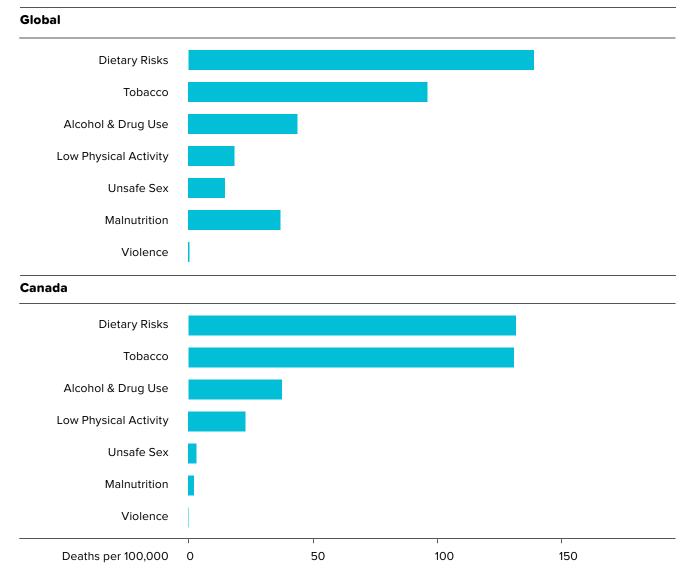
- 2 Diet related NCDs
- 3 Importance of food environments
- 4 FOOD-EPI PROCESS
- 6 Policy indicators and International Benchmarks
- 9 Food-EPI Canada 2017 Methods
- 12 ONTARIO RESULTS
- 16 PROPOSED ACTIONS
- **19 PROVINCIAL & TERRITORIAL RESULTS**
- 20 Summary of Provincial & Territorial Results
- 21 PROVINCIAL & TERRITORIAL PRIORITIES
- 23 IMPLICATIONS FOR POLICY
- 23 WHAT NEXT?
- 24 LIST OF CANADIAN EXPERTS

Background

Diet related NCDs

The high global burden of non-communicable diseases (NCDs) is worrisome. Poor diet is a major contributor to a range of NCDS, notably cardiovascular diseases, some types of cancer, and diabetes. Evidence suggests that diet is now the leading behavioural risk factor for mortality globally, spanning high, middle and low-income countries alike. See Figure 1a. Canada is no exception, and unhealthy diet is now the leading behavioral risk factor for death in Canada.¹ See Figure 1b. The most recent nationally representative nutrition data from Canada suggest that there has been little improvement in dietary habits over the past 10 years, and that the overall quality of the Canadian diet is poor.^{2.3} In addition, 27% of Canadians are living with obesity.⁴

Figure 1a and 1b. Behavioural risk factors contributing to the mortality burden, both sexes, all ages, 2016.



Adapted from the Institute of Health Metrics and Evaluation GBD Compare website https://vizhub.healthdata.org/gbd-compare/

In this document, the term "nutrients of public health concern" refers to added sugar, saturated and trans fat and sodium, as these are the nutrients considered by experts to most closely relate to risk of obesity and NCDs, and are currently consumed in excess amounts by most Canadians, according to guidelines from Health Canada and the World Health Organization.^{5,6,7} In addition, low consumption of vegetables and fruit are of concern as the vast majority of Canadians consume vegetables and fruit in amounts much lower than recommended targets.⁸

Importance of food environments

The food environment is comprised of all of the factors that influence food choices and dietary habits. The definition of the food environment is broad, and includes the physical, economic, political and sociocultural surroundings, opportunities and conditions that can all influence food choices and, ultimately, health.^{9,10}

Government policy lays a foundation for the food environment, by establishing regulations and priorities for investment of government funding and resources, providing a framework in which the food industry and the general public operate. The current Canadian food environment is dominated by nutrient-poor, energy dense food items, which are increasingly more accessible, available at a lower cost and more heavily promoted than their healthy food counterparts, which plays a significant role in contributing to poor dietary habits among Canadians. Comprehensive government policy action is needed to support a food environment that can contribute to healthy diets and improve health among all Canadians.

The purpose of this research was to evaluate policies and actions that federal, provincial and territorial governments are taking to create a healthier food environment in Canada, and to prioritize areas for action to address current policy gaps.

INFORMAS

The INFORMAS network (International Network for Food and Obesity/non-communicable diseases Research, Monitoring and Action Support) was founded by a group of international experts from 9 universities and 4 global NGOs in the area of food and nutrition, and has since expanded to include dozens of researchers from 19 countries around the alobe. The objective of INFORMAS is to 'monitor and benchmark food environments and policies globally to reduce obesity, diet related non-communicable diseases and their related inequalities,' and the work aligns with overarching efforts of the United Nations and the World Health Organization to prioritize monitoring of NCDs and associated risk factors to improve population health. ^{10–15}

The INFORMAS groups is led by Prof. Boyd Swinburn from University of Auckland, and Dr. Mary L'Abbe is the Canadian lead for INFORMAS. For more information, visit www.informas.org and http://labbelab.utoronto.ca/ projects/international-projects/

Food-EPI Process

The Food Environment Policy Index (Food-EPI) was developed by INFORMAS to comprehensively assess government policies and actions for creating healthier food environments using a set of evidence-based, standardized tools.¹⁶

The Food-EPI framework distinguishes government actions based on two components: 1) Policy and 2) Infrastructure support, to incorporate policy and infrastructure domains that have been identified by experts as those that contribute most to influencing the food environment.

Policy Component

Within the Policy component, there are 7 domains or policy areas that can be implemented to create a healthier food environment. These include:



- Food Composition: There are government systems implemented to ensure that, where practicable, processed foods and out-ofhome meals minimize the energy density and the nutrients of concern (sodium, saturated fat, trans fat, added sugar)
- 2. Food Labelling: There is a regulatory system implemented by the government for consumer-oriented labelling on food packaging and menu boards in restaurants to enable consumers to easily make informed food choices and to prevent misleading claims



- 5. Food Provision: The government ensures that there are healthy food service policies implemented in government-funded settings to ensure that food provision encourages healthy food choices, and the government actively encourages and supports private companies to implement similar policies
- 6. Food Retail: The government has the power to implement policies and programs to support the availability of healthy foods and limit the availability of unhealthy foods in communities (outlet density and locations) and instore (product placement)
- 7. Food Trade and Investment: The government ensures that trade and investment agreements protect food sovereignty, favour healthy food environments, are linked with domestic health and agricultural policies in ways that are consistent with health objectives, and do not promote unhealthy food environments



3. Food Promotion: There is a comprehensive policy implemented by the government to reduce the impact (exposure and power) of promotion of unhealthy foods to children (<16 years) across all media



4. Food Prices: Food pricing policies (e.g., taxes and subsidies) are aligned with health outcomes by helping to make the healthy eating choices the easier, cheaper choices





Infrastructure **Support** Component

Within the Infrastructure Support component, there are 6 support domains that outline government infrastructure supports that enable the implementation of successful government policy and action. These include:



1. Leadership: The political leadership ensures that there is strong support for the vision, planning, communication, implementation and evaluation of policies and actions to create healthy food environments, improve population nutrition, and reduce diet-related inequalities



2. Governance: Governments have structures in place to ensure transparency and accountability, and encourage broad community participation and inclusion when formulating and implementing policies and actions to create healthy food environments, improve population nutrition, and reduce diet-related inequalities



3. Monitoring and Intelligence: The government's monitoring and intelligence systems (surveillance, evaluation, research and reporting) are comprehensive and regular enough to assess the status of food environments, population nutrition and diet-related NCDs and their inequalities, and to measure progress on achieving the goals of nutrition and health plans





4. Funding and Resources:

Sufficient funding is invested in 'Population Nutrition' to create healthy food environments, improved population nutrition, and reductions in obesity, diet-related NCDs and related inequalities

5. Platforms for Interaction:

There are coordination platforms and opportunities for synergies across government departments, levels of government, and other sectors (non-governmental organizations, private sector, and academia) such that policies and actions in food and nutrition are coherent. efficient and effective in improving food environments, population nutrition, diet-related NCDs and their related inequalities

6. Health-in-all-policies: Processes are in place to ensure policy coherence and alignment, and that population health impacts are explicitly considered in the development of government policies within and outside of the health sector

Global Food-EPI

The Food Environment Policy Index (Food-EPI) has been implemented in 13 countries to date, and is soon to be implemented in several more. Each country has adapted the methods to ensure that the analysis is appropriate at the country level using the same process infrastructure.

These international efforts will provide opportunities for international cross-country comparisons and lay the groundwork for policy evaluation national and subnational levels worldwide.

Policy Indicators and International Benchmarks

The table below shows indicator areas, and samples of the international benchmarks against which the Canadian policies were compared. The table below shows indicator areas, and samples of the international benchmarks against which the Canadian policies were compared. International benchmarks of best practice are based on current practices implemented by governments across the world, identified by the INFORMAS group as being most likely to positively influence the food environment, using the most recent evidence and data available. A table including all of the Food-EPI Good Practice Statements for each indicator can be found in Appendix A. The comprehensive list of international benchmarks can be found in the Federal Evidence Document at www.labbelab.utoronto.ca/Food-EPI-Canada-2017.

Table 1. Indicators and international benchmark examples

	Indicator title	Sample of international benchmarks of current best practice
° ° - °	Composition targets	ARGENTINA: Mandatory maximum sodium levels
	for packaged foods	in various food categories
		DENMARK: Ban on trans fat
\smile	Composition targets	NETHERLANDS: Voluntary agreement with trade
	for out-of-home foods	organization for nutrients of concern
	Nutrition information	MANY COUNTRIES (including Canada): Require trans
	on labels	fat information on labels
		USA : To require added sugar on labels
	Health claim regulations	AUSTRALIA: Regulations for health and nutrition
	C C	claims on healthy products only
	Front-of-package	CHILE: Warning labels for foods high in calories,
	food labelling	saturated fat, sodium and sugar
	Menu labelling	AUSTRALIA: Three states require kilojoule labelling in chain restaurants
	Promotion to children	QUEBEC, CANADA: Prohibits all advertising
	via broadcast media	to children under 13 years through all media
RAN	Promotion to children via	QUEBEC, CANADA: Prohibits all advertising
	non-broadcast media	to children under 13 years through all media
	non-broadcast media Promotion to children	
		to children under 13 years through all media CHILE : Restricts advertising to children under age 14 for foods high in nutrients of concern
	Promotion to children	CHILE : Restricts advertising to children under age 14 for foods high in nutrients of concern
	Promotion to children in children's settings	CHILE: Restricts advertising to children under age
(S)	Promotion to children in children's settings Minimize taxes on	 CHILE: Restricts advertising to children under age 14 for foods high in nutrients of concern POLAND: Tax exemption for basic foods TONGA: Reduced import duties on all types of fish
(S)	Promotion to children in children's settings Minimize taxes on healthy foods	CHILE: Restricts advertising to children under age 14 for foods high in nutrients of concern POLAND: Tax exemption for basic foods
(S)	Promotion to children in children's settings Minimize taxes on healthy foods Increase taxes on	CHILE: Restricts advertising to children under age 14 for foods high in nutrients of concern POLAND: Tax exemption for basic foods TONGA: Reduced import duties on all types of fish MEXICO: Introduced an excise duty on drinks with

Food-related	USA : The Supplemental Nutrition Program for Women, Infants,
income support	and Children (WIC) aims to provide healthier foods

	School nutrition policies	CHILE: Limits foods sold in schools that are high in nutrients of concern
	Public sector nutrition policies	LATVIA: Set sodium levels for foods in hospitals UK: Minimum standards for public sector buying and catering services
	Support for public sector nutrition policies	JAPAN : Dietitians help implement nutrition programs in schools, public settings, etc.
	Support for private sector nutrition policies	SINGAPORE : Program provides grants and tools to private and public institutions to promote health in workplaces
	Planning policies for unhealthy food outlets	SOUTH KOREA : 'Green food zones' around 200 m of schools can sell healthy foods only
0 0	Planning policies for healthy food outlets	USA : Provides grants to states to attract healthier retail outlets in underserved areas
	Health and unhealthy food availability in stores	USA : The WIC program requires authorized stores to stock healthier products
	Healthy and unhealthy food availability in restaurants	SINGAPORE : Program to support food vendors with healthier options FRANCE : Banned unlimited free refills in restaurants
(S)	Risk impact assessments	USA : Environmental impact assessments sometimes incorporate Health Impact Assessments
	Manage and protect regulatory capacity	MANY COUNTRIES : Sanitary and phytosanitary clauses in World Trade Organization agreements
	Political support for population nutrition	BRAZIL : Minister of Health support for new dietary guidelines CARICOM COUNTRIES : NCD commissions in 6 member states
	Population intake targets established	BRAZIL : National targets for fruit and vegetable consumption and salt intake
	Dietary guidelines	BRAZIL : National dietary guidelines address healthy eating from a cultural, ethical and environmental perspective
	Implementation plan to improve food environments	EU : The European Food and Nutrition Action Plan 2015–20 outlines clear strategic goals, guiding principles, objectives, priorities and tools
	Priorities for inequalities related to nutrition	NEW ZEALAND : Reports estimates from health and nutrition surveys by ethnic group and area level deprivation index AUSTRALIA : The National Indigenous Reform Agreement (Closing the Ga

	Indicator title	Sample of international benchmarks of current best practice
	Restrict commercial influence	USA : Federal and state lobby registries which must disclose amount spent on lobbying AUSTRALIA : Australian Public Service Commission's Values and Code of Conduct
	Evidence in policymaking	AUSTRALIA : The National Health and Medical Research Council Act 1992 requires development of evidence-based guidelines
	Transparency in policy development	AUSTRALIA/NZ : Food Standards Australia New Zealand requires stakeholder engagement in the development of new standards
	Public access to information	AUSTRALIA/NZ : The Freedom of Information Act and Open Access principles across governments
I [™]	Monitoring food environments	NEW ZEALAND : Measures food environments in all schools and early childhood education centres
	Monitoring population intakes	USA : The NHANES assesses health and nutrition status of representative samples of adults and children annually
	Monitoring overweight and obesity	UK : Measures all children in England in the first and last years of primary school
	Monitoring NCD prevalence and risk factors	OECD COUNTRIES : Have regular, robust prevalence, incidence and mortality data for diet-related NCDs and risk factors
	Evaluation of programs and policies	USA : Provides dedicated research funding for natural experiments evaluating policies that may influence obesity and health
	Monitoring health inequalities	NEW ZEALAND : All annual surveys report estimates by subpopulations (including ethnicity)
+++++++++++++++++++++++++++++++++++++++	Sufficient population nutrition budget	NEW ZEALAND : Funding for population nutrition was estimated at 0.6% of the health budget
sent a	Government- funded research	AUSTRALIA : Obesity, diabetes and cardiovascular health have been designated as National Health Priority Areas
	Health promotion agency	AUSTRALIA : The Victorian Health Promotion Foundation was created in 1987
	Coordination mechanism across government	MALTA : Established an inter-ministerial Advisory Council on Healthy Lifestyles
η' ή Ρ	Coordination mechanism with commercial food sector	UK : The UK 'Responsibility Deal' initiative brought together food companies and NGOs to voluntarily take steps to address NCDs
	Coordination mechanism with civil society	BRAZIL : The National Council of Food and Nutrition Security (CONSEA) includes civil society actors as advisors

	with local organizations	community-led initiatives for better health
F	Health considerations in all food policies	SLOVENIA : Undertook a Health Impact Assessment (HIA) to assess the health effects of national agricultural policy
(4)E	Health impact assessments in non-food policies	FINLAND: Has worked towards health-in-all-policies for over four decades

NEW ZEALAND: Healthy Families NZ supports

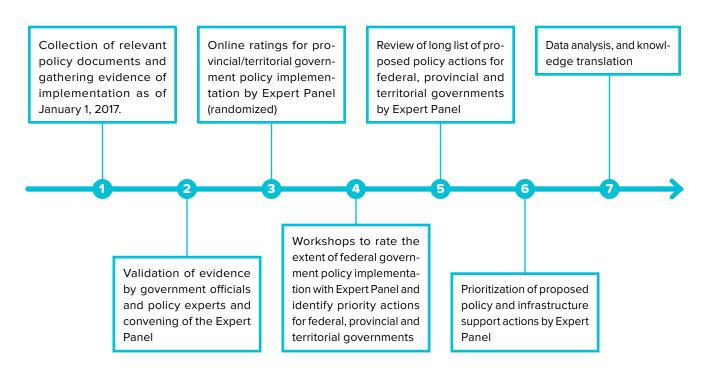
Food-EPI Canada 2017 Methods

Systems-based approach

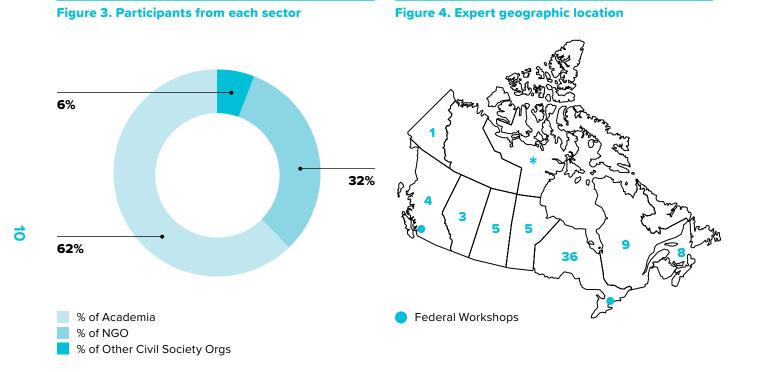
The Food-EPI was adapted to the Canadian context to enable a thorough understanding of the state of food environment policy across the country. Given the nature of regulatory jurisdiction in Canada, policies were evaluated for the federal government, as well as for provincial and territorial governments.

A depiction of the overall Food-EPI Canada process can be found in Figure 2.

Figure 2. Steps of the Food-EPI Canada 2017 process



Experts involved in the Food-EPI process came from across the country, for a total of 71 experts involved in the overall process.



* A Note on Nunavut

The Food-EPI process is underway in Nunavut as well; however, due to the novel food environment in Nunavut and the unique nutrition challenges faced by the Nunavummiut, a separate process will be undertaken to adapt the Food-EPI tool as appropriate to the Nunavut context, and engage local experts and government in evaluating the food environment to support policy action.

Provincial Methods

Experts were randomized to conduct policy ratings for one of the 12 provinces or territories included in the ratings (excluding Nunavut – see note above). Experts may or may not have been residents of or worked in the province or territory to which they were randomly assigned. The Provincial/Territorial Evidence document to which the expert was randomized was provided to describe the level of policy implementation and provincial/territorial context. The Ontario Evidence document can be accessed at: www. labbelab.utoronto.ca/Food-EPI-Canada-2017. Participants were instructed to rate the policy compared to international best practice examples using a Likert scale of 1 to 5 (1=0-20% implemented, 2=20-40% implemented, 3=40-60% implemented, 4=60-80% implemented, 5=80-100% implemented). Experts were told to consider the various steps of the policy cycle (agenda-setting and initiation, policy development, implementation, enforcement, etc.), including intentions and plans of the government such as the establishment of working and advisory groups, and government funding for actions undertaken by non-governmental organizations.

Prioritizing Policy and Infrastructure Support Actions

As a final activity, participants were asked to rate the policy and infrastructure support actions according to two elements: 'Importance' and 'Achievability'. Criteria that were to be taken into account when evaluating these elements can be found in Table 2.

Table 2. Criteria for 'Importance' and 'Achievability' elements

Importance

Need	Size of the implementation gap
Impact	Effectiveness of the action on improving food environments and diets (including reach and effect size)
Equity	Progressive/regressive effects on reducing food/diet-related health inequalities
Other Positive Effects	For example on protecting rights of children and consumers
Other Negative Effects	For example regressive effects on household income, infringement on personal liberties

Achievability

Feasibility	How easy or hard the action is to implement	
Acceptability	The level of support from key stakeholders including government, the public, public health and industry	
Affordability	The cost of implementing the action	
Efficiency	The cost-effectiveness of the action	

The policy ratings for Ontario were conducted by 7 experts, randomized from the Expert Panel. The prioritization ratings for Ontario were conducted by 3 experts.

Ontario Results



Areas where the Ontario government is doing particularly well:

Food Labelling: Calorie labelling in regulated food service premises with 20 or more locations in Ontario

		- 11
	=	
	-	
-ι	<u> </u>	-

Food Provision: Comprehensive, mandatory school nutrition standards (PPM 150) in place in all schools and resources to support implementation of the standards

Leadership: The Healthy Kids Strategy to establish a strategy and plan, with funding and support for implementation, to improve food environments

Funding and Resources: Funding a health promotion agency, Public Health Ontario (PHO), that supports diet and nutrition research and capacity

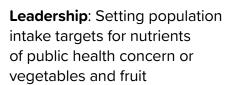




Areas where little or no policy



Food Retail: Zoning or planning policies for less healthy food outlets, policies or support for retailers and food service providers to promote healthy food choices



Monitoring: Monitoring and evaluating food environments

Platforms for Interaction: Mechanisms to support coordination between the government and the food sector





Expert ratings of policy implementation for Ontario can be found in Figure 5.

Figure 5. Expert ratings of implementation of 39* provincial government policy areas from online ratings for Ontario

Composition targets for out-of-home foods Menu labeling Promotion to children via broadcast media Promotion to children via non-broadcast media Promotion to children in children's settings Minimize taxes on healthy foods Increase taxes on unhealthy foods Subsidies on foods Food-related income support School nutrition policies Public sector nutrition policies Support for public sector nutrition policies Support for private company nutrition policies Planning policies for unhealthy food outlets Planning policies for healthy food outlets Health and unhealthy food availability in stores Health and unhealthy food availability in restaurants Political support Population intake targets Strategy/plan to improve food environments Priorities for inequalities related to nutrition Restrict commercial influence Evidence in policymaking Transparency in policy development Public access to information Monitoring food environments Monitoring population intakes Monitoring overweight and obesity Monitoring NCD prevalence and risk factors Evaluation of programs and policies Monitoring health inequalities Sufficient population nutrition budget Government-funded research Health promotion agency Coordination mechanism across government Coordination mechanism with food sector Coordination mechanism with civil society Health considerations in all food policies Health impact assessments in non-food policies

None or Very LittleLowModerate

High

gn

Food Enviroment Policy Index Canada 2017 | Ontario

*Only 39 of the 47 Food-EPI indicators wwere identified as falling within provincial or territorial jurisdiction

Policy Actions Recommended to Support Healthy Food Environments in Ontario

Figure 6. Prioritized policy actions graph



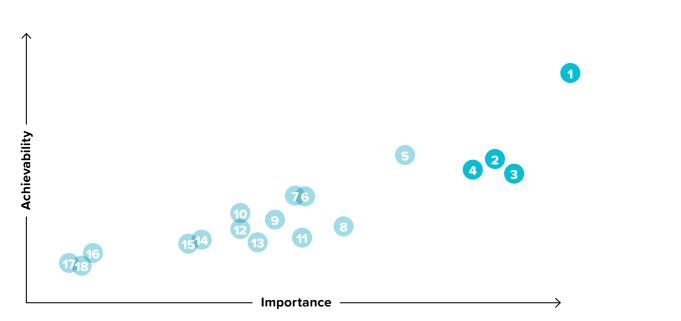
Full Recommendations for Prioritized Policy Actions

A list of all proposed actions can be found in Table 3.

- Update the Healthy Menu Choices Act to provide additional information for sodium on menus, and implement a comprehensive menu labelling education campaign and added fiscal incentive for industries to reformulate. In addition, require chain food service providers to fully disclose amounts of energy and the 13 core nutrients found on the Nutrition Facts table per serving size in an online format
- Implement a point-of-sale sales tax on all sugary drinks, as defined by comprehensive, evidence based nutrient profiling criteria. Invest the revenue from the tax to targeted areas that address public health as appropriate to provincial context, and advertise the re-investment of the tax dollars to the public
- Develop and implement clear, consistent policies including public procurement standards to provide and promote healthy food choices in food service activities (cafeterias, vending machines, food at events, fundraising, promotions, etc.) in public sector settings under provincial control (long term care facilities, hospitals, and recreation centres, correctional services, etc.)
- Evaluate what is currently in school curricula regarding food literacy and food skills training, and require this as a mandatory component of primary and secondary school education

Infastructure Support Actions Recommended to Support Healthy Food Environments in Ontario

Figure 7. Prioritized infrastructure support actions graph



Full Recommendations for Prioritized Infrastructure Support Actions

A list of all proposed actions can be found in Table 3.

- Acknowledge and endorse the importance of provincial public health nutrition and obesity and non-communicable disease prevention strategies in political platforms, mandate letters and speeches from the throne
- Continue to support the Healthy Kids Community Challenge and invest in additional themes that promote healthy eating behaviours that have yet to be addressed
- Create a multi-sectoral government body that includes participation from civil society to support and sustain the Ontario Food and Nutrition Strategy
- 4. Continue funding for the Nutrition Resource Centre as a health promotion resource centre for Ontario that supports capacity for planning, implementing and evaluating evidence-based healthy eating and nutrition, health promotion interventions across Ontario

Proposed Actions

Table 3. List of proposed policy and infrastructure support action recommendations for the Ontario government to improve food environments, in order of priority ranking according to policy experts

POLICY ACTIONS

- Update the Healthy Menu Choices Act to provide additional information for sodium on menus, and implement a comprehensive menu labelling education campaign and added fiscal incentive for industries to reformulate. In addition, require chain food service providers to fully disclose amounts of energy and the core nutrients found on the Nutrition Facts table per serving size in an online format
- 2. Implement a point-of-sale sales tax on all sugary drinks, as defined by comprehensive, evidence based nutrient profiling criteria. Invest the revenue from the tax to targeted areas that address public health as appropriate to provincial context, and advertise the re-investment of the tax dollars to the public
- 3. Develop and implement clear, consistent policies including public procurement standards to provide and promote healthy food choices in food service activities (cafeterias, vending machines, food at events, fundraising, promotions, etc.) in public sector settings under provincial control (long term care facilities, hospitals, and recreation centres, correctional services, etc.)
- 4. Evaluate what is currently in school curricula regarding food literacy and food skills training, and require this as a mandatory component of primary and secondary school education
- 5. Develop agricultural policies and subsidies that incentivize production, processing, distribution and consumption of vegetables, fruits and legumes that are unprocessed or minimally processed, local (within Ontario) and sustainable
- 6. Remove sugary drinks, as defined by comprehensive, evidence based nutrient profiling criteria, from the premises of all public sector settings
- 7. Include specific provisions regarding the healthfulness of foods purchased by the Government of Ontario in the Local Food Procurement Policy
- Develop and implement provincial policies that require local zoning acts to consider public health nutrition in their development
- Develop supplementary planning guidance to support municipal zoning efforts that restrict unhealthy food vendors, such as fast food chains or food trucks, within certain distances from schools or other settings where children typically gather
- 10. Develop a harmonized nutrition guideline for children and youth, applied to all publicly-funded and child-directed settings (including schools, childcare settings and recreation settings) such that they are mandatory by legislation, with adequate resources and supports in place to increase capacity among providers, educators and food service operators to successfully implement the guidelines for foods sold or provided free of charge in child-directed settings
- Implement targeted commodity subsidies and subsidized transportation for fruit, vegetable and legume producers that support local and sustainable production to reduce costs in domestic markets and increase their consumption, with a specific emphasis on distribution to northern and remote communities with limited access to fresh produce

- 12. Prohibit restrictive covenant caveats that prevent the establishment of grocery stores or other healthy food vendors in specific areas or premises
- **13.** Establish a mechanism to provide synthesized, evidence-based guidance and support for retailers and food service outlets to both encourage and enable them to provide healthier food choices
- 14. Implement targets for sodium, free sugar, and saturated fat in the foods provided in restaurant and food service outlets using a structured voluntary approach with the threat of mandatory requirements if compliance is poor after an established time period, and implement a monitoring system for nutrients of concern in the food supply to track compliance
- **15.** Reduce restrictions for zoning requirements to increase the availability of fresh fruits and vegetables, with a particular focus in designated, underserved neighbourhoods
- 16. Introduce a comprehensive provincial policy restricting marketing of unhealthy food and beverages as identified by a comprehensive, evidence-based nutrient profiling system to children under the age of 17 in schools and public settings frequented by children, such as arenas and community centres and via other non-broadcast media
- 17. Provide incentives and information appropriate to all private organisations (especially small- and medium-sized enterprises) to promote and sustain the provision of healthy food in workplaces (including in employee cafeterias and in vending machines), highlighting the benefits of a healthier workplace food environment on employee health, productivity and wellness
- **18.** Implement a provincial basic income guarantee to provide adequate financial support to cover the costs of living, including the cost of purchasing healthy, nutrient-rich diets, informed by the current pilot program in Ontario
- 19. Establish a support service delivered by experienced dietitians to train cooks, chefs, foods service and other key staff in developing healthier recipes, and offer food ideas and other helpful resources to provide healthier menus and food products for various public sector settings
- 20. Expand the Northern Fruit and Vegetable Program to include all schools in the province

INFRASTRUCTURE SUPPORT

- Acknowledge and endorse the importance of provincial public health nutrition and obesity and NCD
 prevention strategies in political platforms, mandate letters and speeches from the throne
- 2. Continue to support the Healthy Kids Community Challenge and invest in additional themes that promote healthy eating behaviours that have yet to be addressed
- Create a multi-sectoral government body that includes participation from civil society to support and sustain the Ontario Food and Nutrition Strategy
- 4. Continue funding for the Nutrition Resource Centre as a health promotion resource centre for Ontario that supports capacity for planning, implementing and evaluating evidence-based healthy eating and nutrition, health promotion interventions across Ontario

- 5. Regularly report on provincial dietary intake using data from national surveys, stratified by socio-demographic factors associated with health inequities (income, education, gender, Aboriginal status, geographic location, etc. as relevant)
- 6. Develop clear provincial guidelines for establishing relationships with the food industry, including policy development and public private partnerships, ensuring that food industry representatives are not involved in setting policy objectives and agendas where they have conflicts of interest with improving population nutrition
- 7. Establish requirements and a process for the collection and use of evidence in all provincial food policies
- 8. Work with First Nations/ Inuit/ Metis leadership and others to develop a comprehensive strategy to promote access, availability, and affordability of healthy foods for Indigenous populations on and off reserve within the context of local foodways and cultural traditions
- 9. Implement formal health impact assessments as part of food and non-food policy development and proposal processes, including explicit details about the consideration of potential impacts of policies on population nutrition and health (a health-in-all-policies approach)
- **10.** Increase the opportunity for policy-maker and researcher partnerships and provide infrastructure support for the development, monitoring and evaluation of government policies
- **11.** Establish regular provincial monitoring for the nutritional quality of foods served and marketed in child-directed food environments and public sector settings
- 12. Establish stable and ongoing provincial research funding opportunities for food environment and obesity and NCD prevention research in collaboration with and with support of existing research bodies in Ontario
- 13. Establish measurable goals to identify and close the gaps in health outcomes between Aboriginal and non-Aboriginal communities, and publish annual progress reports and assess long-term trends, as recommended in the Truth and Reconciliation Commission Calls to Action
- 14. Continue to revise the Ontario Healthy Kids Strategy to complement the federal actions of the Healthy Eating Strategy, and include specific actions and policies in the Healthy Kids Strategy to specifically improve public health nutrition among vulnerable populations
- **15.** Establish health impact assessment (HIA) and health equity impact assessment (HEIA) capacity, including training and funding for HIAs and HEIAs at the provincial and local level
- 16. In the absence of federal targets, develop public provincial targets for population intakes of all nutrients of public health concern and monitor the achievement of targets and disparities in intakes across subpopulations which could contribute to health inequities
- 17. Develop and implement community-wide structures or networks, with associated resources, to provide broad and coordinated support for community-based interventions designed to create and maintain healthy food environments across multiple settings
- **18.** Establish a provincial Healthy Eating Committee with a focus on population nutrition and healthy eating environments with broad representation from all sectors (including the private sector and civil society) with sufficient resources to support participation of non-governmental groups

Provincial & Territorial Results

Each province or territory was rated by 5–7 experts. The inter-rater reliability ranged from 0.33 to 0.92, with average inter-rater reliability of 0.64, and 9 of 12 jurisdictions with a coefficient greater than 0.5. A minimum of 3 experts conducted the prioritization activity for each province or territory.

The evidence documents summarizing the current policy status for all provinces and territories that were rated by experts are available at: www.labbelab.utoronto.ca/Food-EPI-Canada-2017.

Provincial and Territorial Policy Highlights

Provincial highlights and areas where provinces and territories are meeting international benchmarks:

- Quebec is an international benchmark for banning all marketing to children across all media and is a world leader in restricting marketing to children
- Ontario has implemented mandatory calorie labelling in chain restaurants and other regulated food service premises, meeting the international benchmark
- British Columbia has set limits for the composition of out-of-home foods with regards to trans fat in all foodservice outlets
- Alberta has mechanisms for funding food environment research and monitoring, and has funded large food environment research projects in the previous 12 months
- **Quebec** has taken steps to move towards a health-in-allpolicies approach for both food and non-food policies
- All provinces and territories have some form of monitoring for NCD prevalence and risk factors
- All provinces and territories have legislation that makes government information available upon request, therefore increasing public access, and all provinces and territories have budgets available online

Areas where little or no policy implementation was evident across most provinces or territories compared to some of the most promising international practices:

- Policies regarding advertising to children
- Taxes on unhealthy foods or beverages
- Retail-related policies or support for retailers and food service outlets to offer and promote healthier food choices
- Monitoring of food environments
- Providing opportunities for communication with the food sector
- Concrete actions to incorporate healthin-all-policies approaches

ດ



Summary of Provinicial & Territorial Results

Table 4. Provincial and territorial ratings regarding implementationfor 39 policy and infrastructure support indicators

	 	. <u></u>					
	None or Very	Norme or Very Little	Image: Second	Image: Second	Image: Second		Image:

Provincial & Territorial Priorities

The priority rankings for the policy and infrastructure support actions across the 12 provinces and territories were examined to identify emerging patterns regarding actions that were frequently ranked as higher priority. The below list represents actions that were rated as highly important and achievable across many provinces and territories. Coordinated efforts from provincial and territorial governments to achieve these actions are likely to have a significant positive impact on the food environment in Canada.

The policy actions that were most consistently ranked as higher priority across the 12 provinces and territories included:

- Provide a universal fruit and vegetable program in all schools
- Strengthen school nutrition standards, and harmonize these standards to have a consistent guideline for foods served in settings where children gather, including early childhood education centres, and other public sector settings frequented by children
- Strengthen nutrition standards and procurement policies for public sector settings and provide support for successful implementation of these policies, including long term care facilities, hospitals, recreation centres, and correctional services, etc.
- Examine current school curricula with regards to food literacy, and introduce food literacy and food skills training as a mandatory component of school curricula

- 5. Introduce a comprehensive provincial or territorial policy restricting marketing of unhealthy food and beverages as identified by a comprehensive, evidence-based nutrient profiling system to children under the age of 17 in public settings frequented by children, such as arenas and community centres with a sufficient enforcement mechanism to ensure compliance
- 6. Implement a point-of-sale sales tax on all sugary drinks, as defined by comprehensive, evidence based nutrient profiling criteria. Invest the revenue from the tax to targeted areas that address public health as appropriate to provincial context, and advertise the re-investment of the tax dollars to the public

2



N

The infrastructure support actions that were most consistently ranked as higher priority across the 12 provinces and territories included:

- Establish an up-to-date strategy or framework for public health nutrition and healthy eating with comprehensive food environment considerations, and specific actions and policies in the health strategy to improve population nutrition among vulnerable and disadvantaged populations
 - Acknowledge and endorse the importance of public health nutrition and obesity and non-communicable disease prevention strategies in political platforms, mandate letters and speeches from the throne
 - Work with First Nations/ Inuit/ Metis leadership and others to develop a comprehensive strategy to promote access, availability, and affordability of healthy foods for Indigenous populations on and off reserve within the context of local foodways and cultural traditions

- 4. Establish measurable goals to identify and close the gaps in health outcomes between Aboriginal and non-Aboriginal communities, and publish annual progress reports and assess long-term trends, as recommended in the Truth and Reconciliation Commission Calls to Action
- Establish a Healthy Eating Committee that includes representation from all sectors (government, private sector and civil society) with sufficient resources to support participation of non-governmental groups

Implications for Policy

Canadian provincial, territorial and federal governments met global best practice in some, but not all, policy areas that are the most critical to improve the food environment in Canada. Leadership is needed from all federal, provincial, and territorial decision makers to establish a comprehensive strategy to address unhealthy diets and rates of diet-related NCDs. This research demonstrates that food environment policies differ greatly across jurisdictions in Canada, and that there are many areas where governments could act to improve the food environment. Comprehensive, cohesive and coordinated action between jurisdictions, departments and agencies are often needed to provide a comprehensive policy framework to achieve targeted public health nutrition goals. It is our hope that this research will help guide the food and nutrition policy agenda in Canada in the coming years.

Policy makers and others are encouraged to also examine the broad range of policy actions in other Canadian and international jurisdictions beyond those rated as the current priority actions. These contain a wealth of additional actions for consideration, particularly as the policy landscape nationally and globally continues to strengthen and evolve in many areas.

Nutrition related risk factors account for the largest mortality burden in Canada and across the world. Globally, many governments are demonstrating significant leadership by implementing policies and government infrastructure to support healthier food environments, and to make the healthy choice the easier choice. High rates of NCDs are thought to be one of the greatest obstacles in achieving the United Nations' Sustainable Development Goals. As international governments innovate with novel policies to address rising rates of diet-related NCDs and obesity, Canadian governments will need to continue to act and build upon current policies to ensure they do not fall behind in their duty to protect and promote the health and wellness of Canadians. Monitoring and evaluating policy implementation and impact is also critical to ensure that policies are achieving the desired results, and will contribute to our understanding of the effectiveness of these policies more broadly.

What next?

We will be repeating the Food-EPI Canada process in several years, to examine progress in implementing policy and infrastructure supports to improve the food environment. Ongoing monitoring of policies and efforts will increase accountability of governments to implement policies, and help establish the roadmap for food environment policy in Canada in the years to come.

Additionally, as governments world wide continue to introduce and evaluate innovated policies directed at improving the food environment, a richer inventory of possible policy actions for consideration will no doubt continue to develop.

List of Canadian Experts

The experts that contributed to the provincial, territorial and federal assessment of policies and prioritization, and their respective affiliations, are listed below. Note that participants may or may not have lived and worked in the province or territory that they rated. All experts took part on their own behalf, and were not formally representing the organizations to which they belong. Experts were involved in the ratings and scoring for the prioritization exercise. The final preparation of this report and the contents here within are solely the responsibility of the authors, and experts have not explicitly endorsed the contents of this report.

Manuel Arango, Heart and Stroke Kayla Atkey, Alberta Policy Coalition for Chronic Disease Prevention Jennifer Black, University of British Columbia Chantal Blouin,

Institut national de santé publique du Québec Beatrice Boucher, Cancer Care Ontario Paula Brauer, University of Guelph Diana Bronson, Food Secure Canada Norm Campbell,

Hypertension Canada / University of Calgary Gwen Chapman, University of Guelph Donald Cole, University of Toronto Mary Collins, BC Healthy Living Alliance Jeff Critch, Canadian Pediatric Society Jamie Desautels, Alberta Food Matters Erica Di Ruggiero, University of Toronto Lise Dubois, University of Ottawa Rachel Engler-Stringer, University of Saskatchewan Jody Butler-Walker,

Arctic Institute of Community-Based Research Lise Gauvin, Centre hospitalier de l'Université de Montréal Jason Gilliland, Western University Doris Gillis, St. Francis Xavier University Andrea Grantham, Canadian Nutrition Society David Hammond, University of Waterloo Rhona Hanning, University of Waterloo Erin Hobin, Public Health Ontario Elizabeth Holmes, Canadian Cancer Society Kristie Jameson, Food First NL Bill Jeffery, Centre for Health Science and Law Mats Junek, NCDFREE Yan Kestens, Centre hospitalier de l'Université de Montréal Sharon Kirkpatrick, University of Waterloo Marie- Ève Labonté. Université Laval Benoît Lamarche, Université Laval Yann Le Bodo, Université Laval Gabrielle Lepage-Lavoie, Réseau Santé en français de la Saskatchewan

Rod MacRae, Ryerson University Catherine Mah, Dalhousie University Doug Manuel, University of Ottawa Mary McKenna, University of New Brunswick Leia Minaker, University of Waterloo Shawna Moore, Sustain Ontario Rob Moquin, Food Maters Manitoba Jean-Claude Moubarac, Université de Montréal David Mowat, Canadian Partnership Against Cancer Nazeem Muhajarine, University of Saskatchewan Seema Nagpal, Diabetes Canada Deborah O'Connor, University of Toronto Marie-Claude Paquette,

Institut national de santé publique du Québec Monique Potvin Kent, University of Ottawa Julie Price, Northern Manitoba Food Culture & Community Collaborative

Véronique Provencher, Université Laval Kim Raine, University of Alberta Janis Randall-Simpson,

Canadian Foundation for Dietetic Research Margo Riebe-Butt, Nourish Nova Scotia Lynn Roblin, Nutrition Resource Centre

(Ontario Public Health Association) Cecilia Rocha, Ryerson University Laura Rosella, University of Toronto Melissa Rossiter, University of Prince Edward Island Jacob Shelley, Western University Kelly Skinner, University of Waterloo Joyce Slater, University of Manitoba Donna Smith, Nutrition Resource Centre

(Ontario Public Health Association) Celina Stoyles, Kids Eat Smart Foundation Rebecca Truscott, Cancer Care Ontario Pat Vanderkooy, Dietitians of Canada Barbara von Tigerstrom, University of Saskatchewan Tom Warshawki, Childhood Obesity Foundation Leslie Whittington-Carter, Dietitians of Canada Michael Widener, University of Toronto Patricia Williams, Mount Saint Vincent University Rickey Yada, University of British Columbia May-Fong Yee, University of Manitoba Gordon Zello, Canadian Obesity Network 1 expert who wishes not to be identified

This study was approved by the University of Toronto Research Ethics Board (REB Application #33249).



Department of Nutritional Sciences Faculty of Medicine University of Toronto

FitzGerald Building 150 College Street Toronto, ON, Canada M5S 3E2

www.labbelab.utoronto.ca/Food-EPI-Canada-2017





Department of Nutritional Sciences Faculty of Medicine University of Toronto

FitzGerald Building 150 College Street Toronto, ON, Canada M5S 3E2

www.labbelab.utoronto.ca/Food-EPI-Canada-2017

